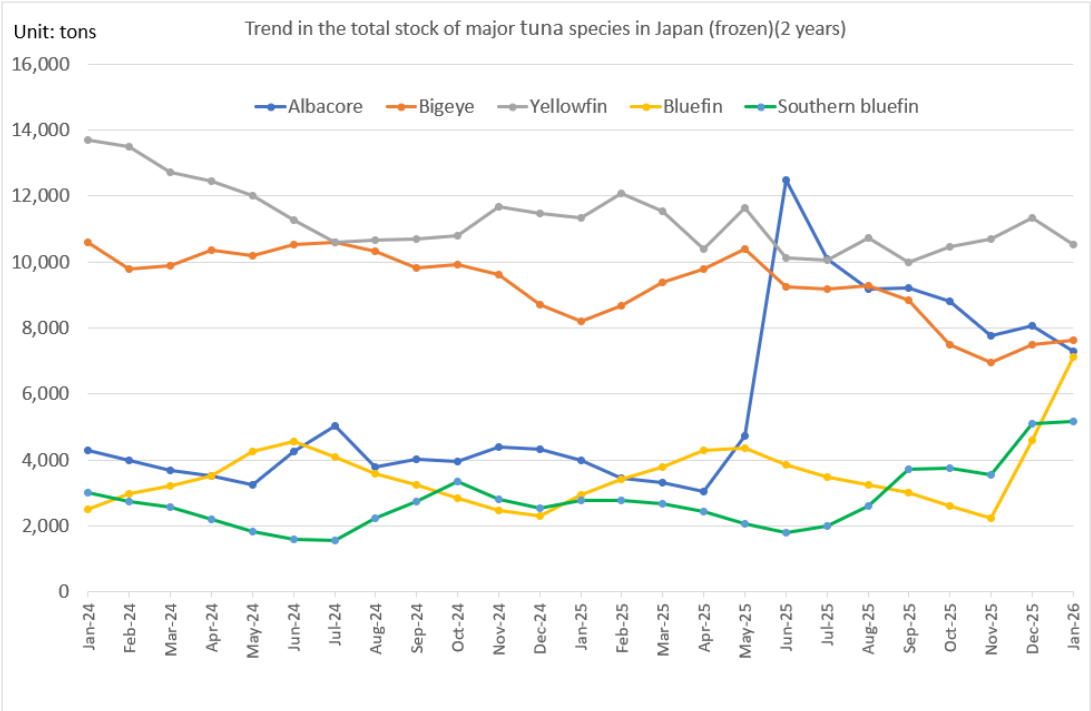
Unit: tons
Trend in the total stock of major tuna species in Japan (frozen)(2 years)
Albacore
Bigeye
Yellowfin
Bluefin
Southern bluefin
16,000
14,000
12,000
10,000
8,000
6,000
4,000
2,000
0
Jan-24
Feb-24
Mar-24
Apr-24
May-24
Jun-24
Jul-24
Aug-24
Sep-24
Oct-24
Nov-24
Dec-24
Jan-25
Feb-25
Mar-25
Apr-25
May-25
Jun-25
Jul-25
Aug-25
Sep-25
Oct-25
Nov-25
Dec-25
Jan-26

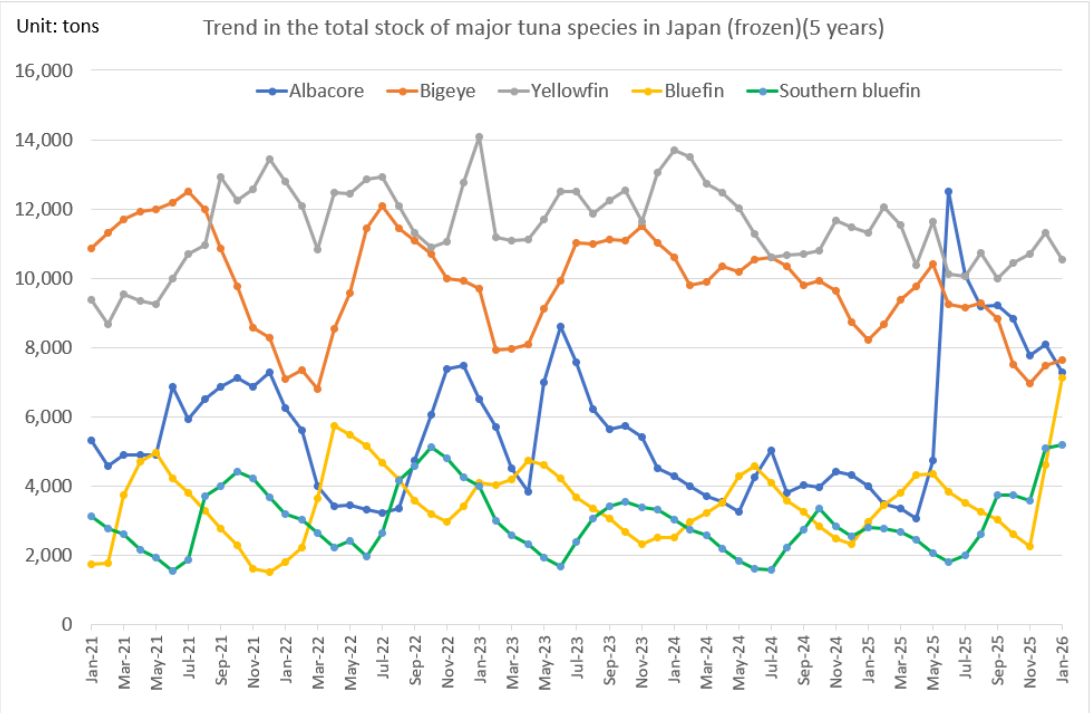
Unit: tons
Trend in the total stock of major tuna species in Japan (frozen)(5 years)
Albacore
Bigeye
Yellowfin
Bluefin
Southern bluefin
16,000
14,000
12,000
10,000
8,000
6,000
4,000
2,000
0
Jan-21
Mar-21
May-21
Jul-21
Sep-21
Nov-21
Jan-22
Mar-22
May-22
Jul-22
Sep-22
Nov-22
Jan-23
Mar-23
May-23
Jul-23
Sep-23
Nov-23
Jan-24
Mar-24
May-24
Jul-24
Sep-24
Nov-24
Jan-25
Mar-25
May-25
Jul-25
Sep-25
Nov-25
Jan-26

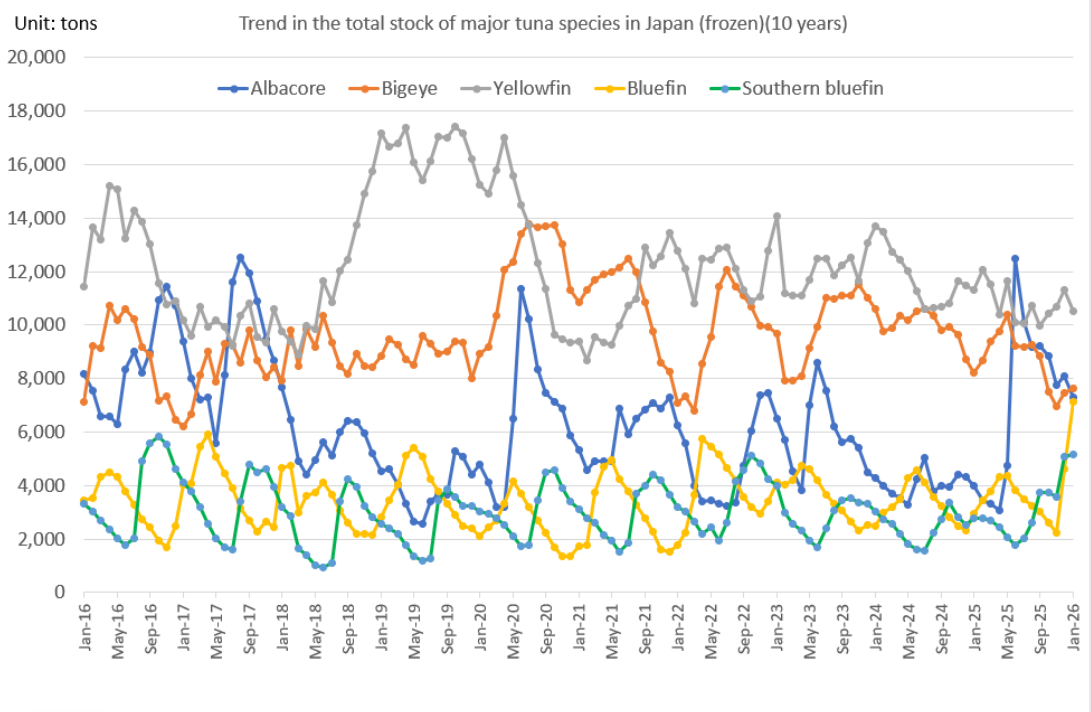
Unit: tons
Trend in the total stock of major tuna species in Japan (frozen)(10 years)
Albacore
Bigeye
Yellowfin
Bluefin
Southern bluefin
20,000
18,000
16,000
14,000
12,000
10,000
8,000
6,000
4,000
2,000
0
Jan-16
May-16
Sep-16
Jan-17
May-17
Sep-17
Jan-18
May-18
Sep-18
Jan-19
May-19
Sep-19
Jan-20
May-20
Sep-20
Jan-21
May-21
Sep-21
Jan-22
May-22
Sep-22
Jan-23
May-23
Sep-23
Jan-24
May-24
Sep-24
Jan-25
May-25
Sep-25
Jan-26