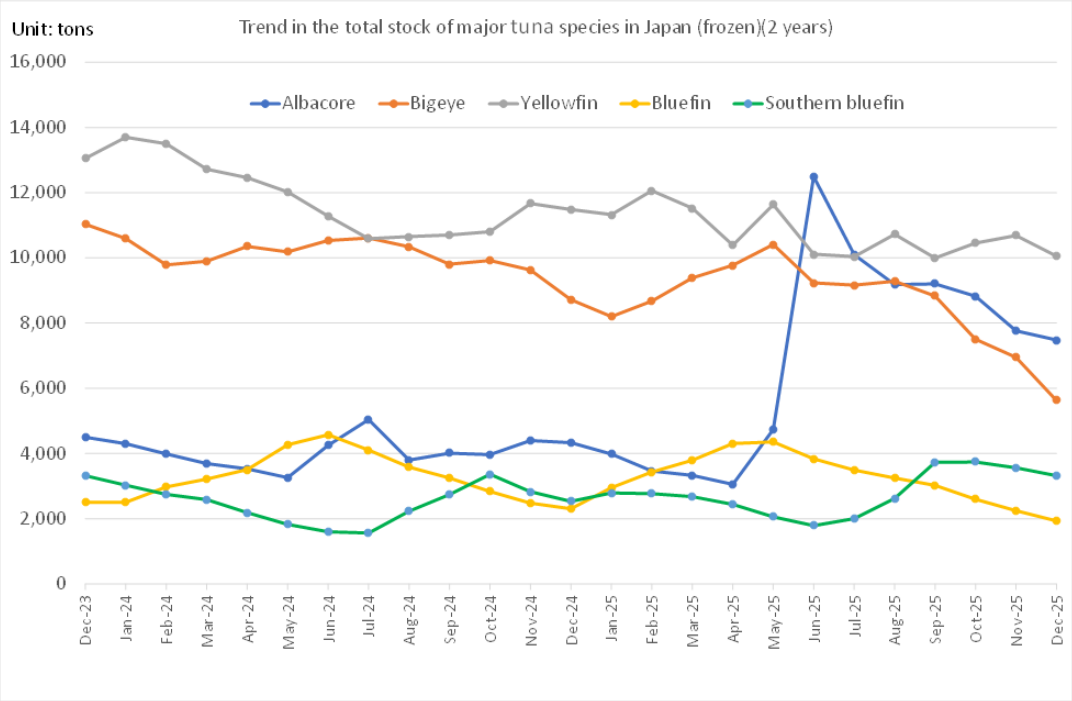
Unit: tons
Trend in the total stock of major tuna species in Japan (frozen)(2 years)
Albacore
Bigeye
Yellowfin
Bluefin
Southern bluefin
16,000
14,000
12,000
10,000
8,000
6,000
4,000
2,000
0
Dec-23
Jan-24
Feb-24
Mar-24
Apr-24
May-24
Jun-24
Jul-24
Aug-24
Sep-24
Oct-24
Nov-24
Dec-24
Jan-25
Feb-25
Mar-25
Apr-25
May-25
Jun-25
Jul-25
Aug-25
Sep-25
Oct-25
Nov-25
Dec-25

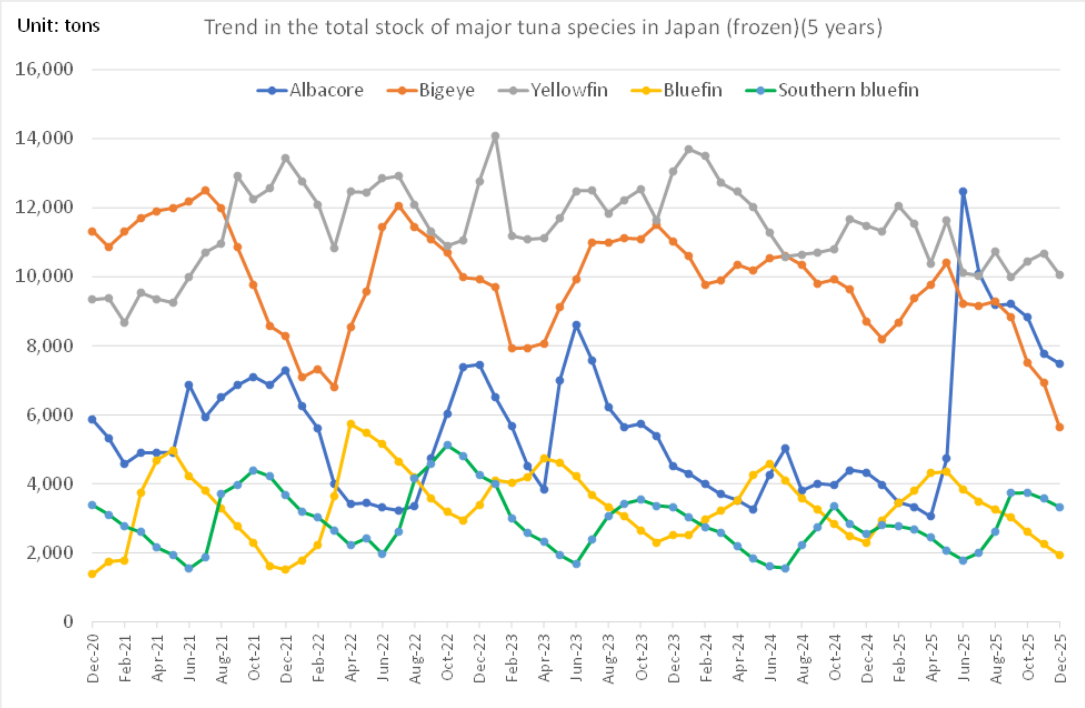
Unit: tons
Trend in the total stock of major tuna species in Japan (frozen)(5 years)
Albacore
Bigeye
Yellowfin
Bluefin
Southern bluefin
16,000
14,000
12,000
10,000
8,000
6,000
4,000
2,000
0
Dec-20
Feb-21
Apr-21
Jun-21
Aug-21
Oct-21
Dec-21
Feb-22
Apr-22
Jun-22
Aug-22
Oct-22
Dec-22
Feb-23
Apr-23
Jun-23
Aug-23
Oct-23
Dec-23
Feb-24
Apr-24
Jun-24
Aug-24
Oct-24
Dec-24
Feb-25
Apr-25
Jun-25
Aug-25
Oct-25
Dec-25

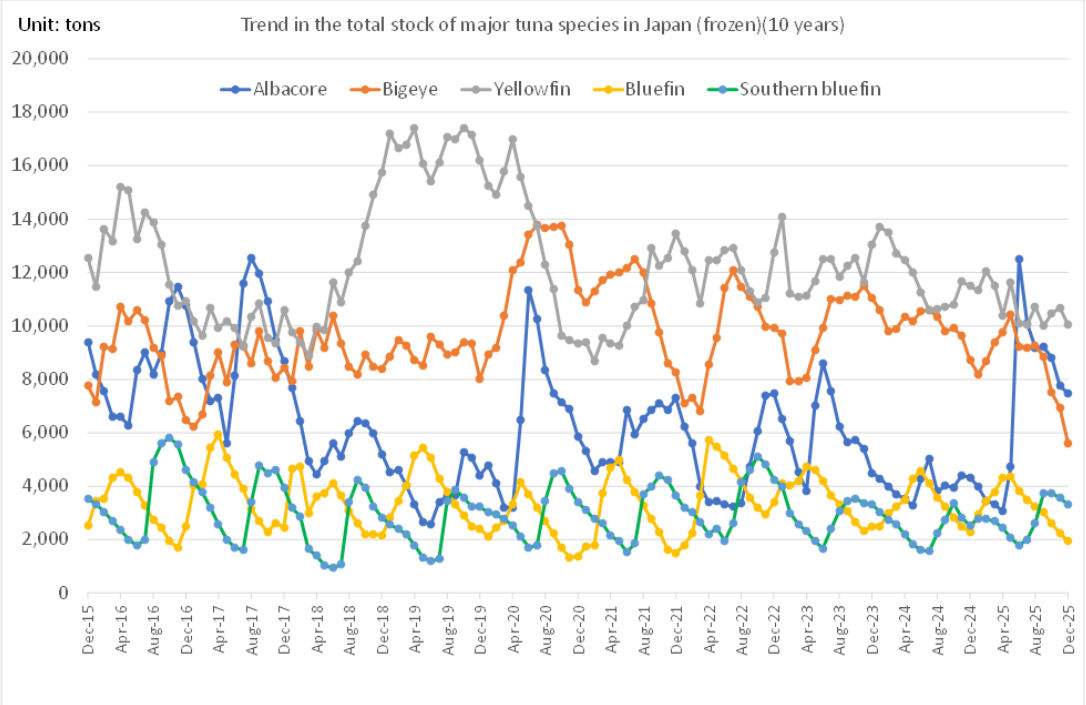
Unit: tons
Trend in the total stock of major tuna species in Japan (frozen)(10 years)
Albacore
Bigeye
Yellowfin
Bluefin
Southern bluefin
20,000
18,000
16,000
14,000
12,000
10,000
8,000
6,000
4,000
2,000
0
Dec-15
Apr-16
Aug-16
Dec-16
Apr-17
Aug-17
Dec-17
Apr-18
Aug-18
Dec-18
Apr-19
Aug-19
Dec-19
Apr-20
Aug-20
Dec-20
Apr-21
Aug-21
Dec-21
Apr-22
Aug-22
Dec-22
Apr-23
Aug-23
Dec-23
Apr-24
Aug-24
Dec-24
Apr-25
Aug-25
Dec-25